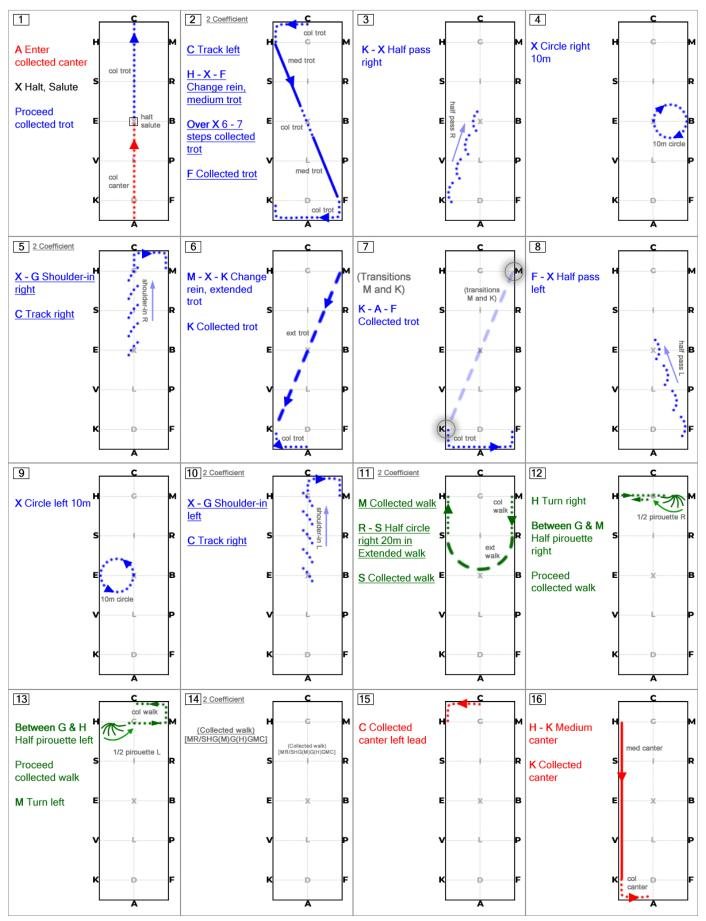
2019 USEF Dressage Test Diagrams Fourth Level

www.mayidesign.com/dressagetests/

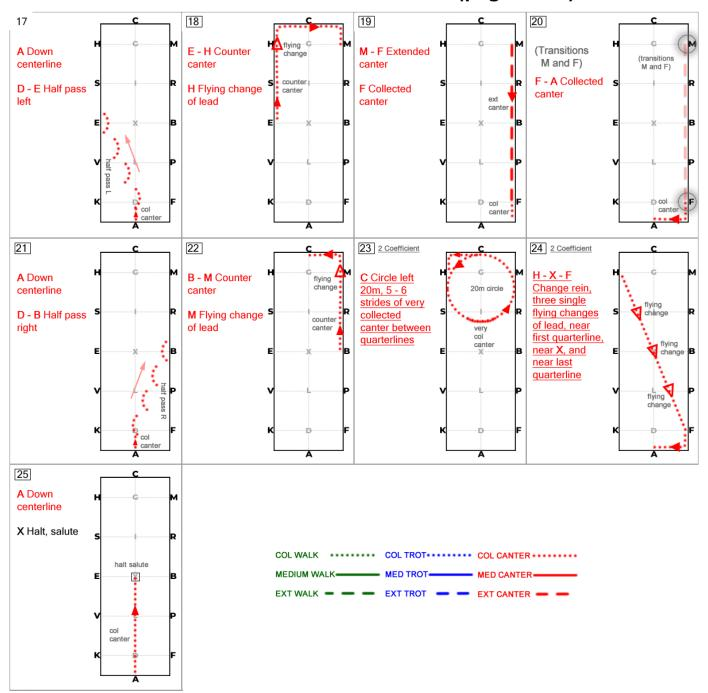




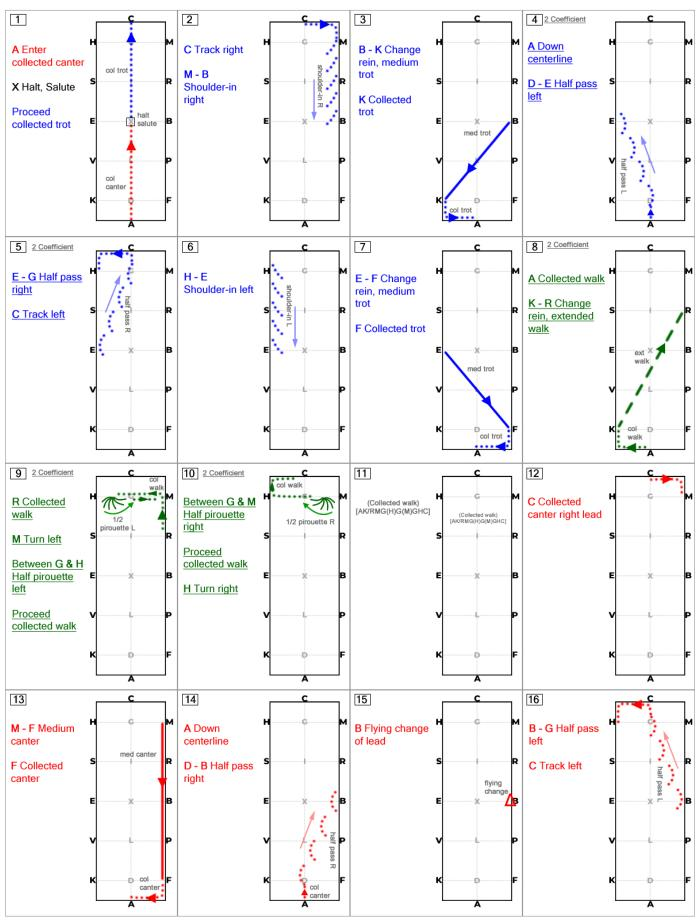
2019 USEF FOURTH LEVEL TEST 1 (page 1 of 2)



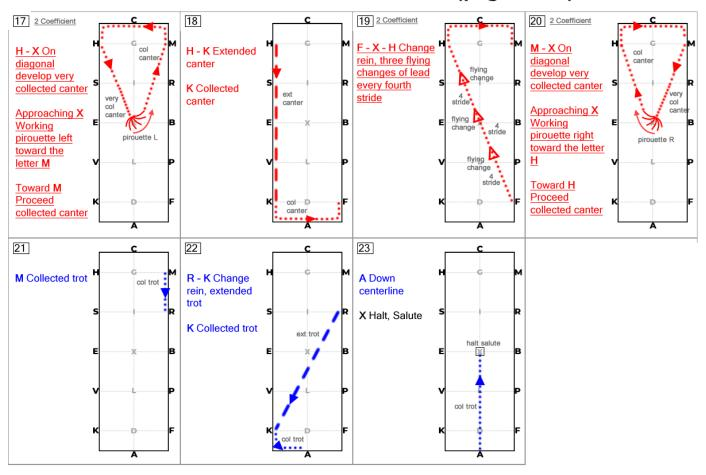
2019 USEF FOURTH LEVEL TEST 1 (page 2 of 2)



2019 USEF FOURTH LEVEL TEST 2 (page 1 of 2)

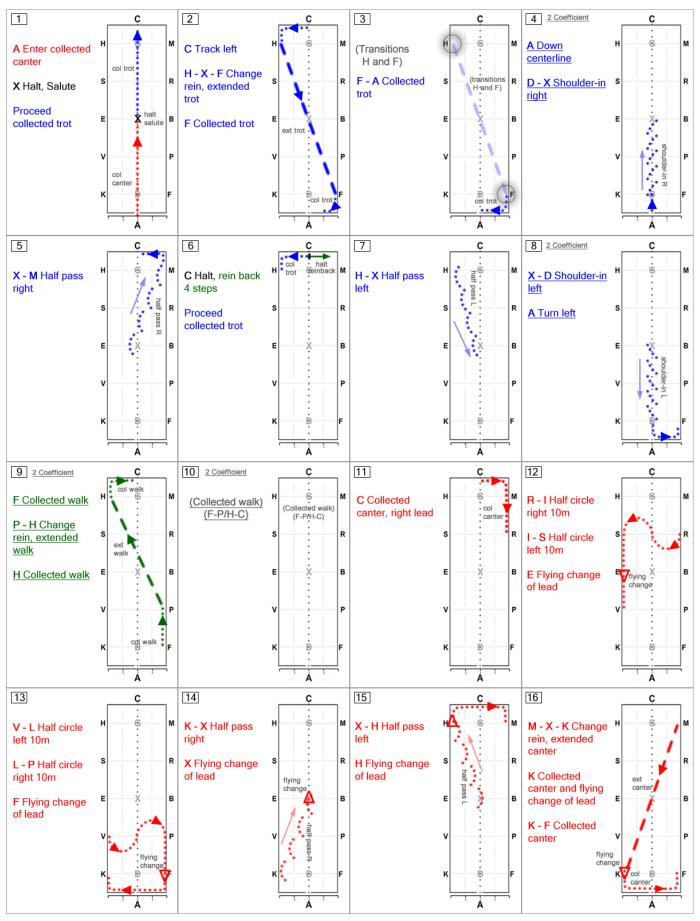


2019 USEF FOURTH LEVEL TEST 2 (page 2 of 2)

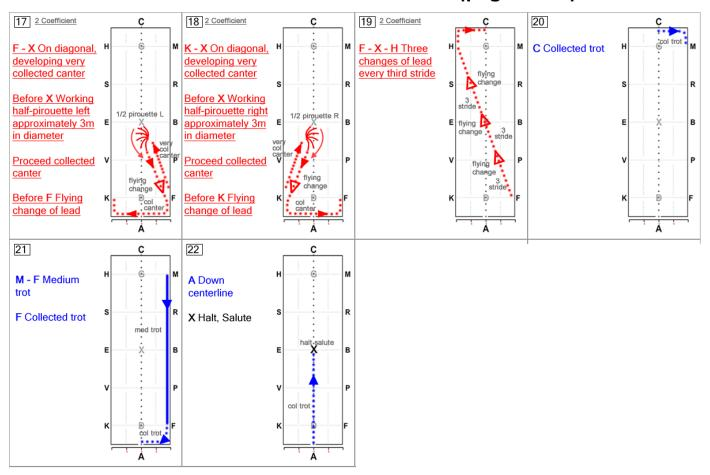




2019 USEF FOURTH LEVEL TEST 3 (page 1 of 2)



2019 USEF FOURTH LEVEL TEST 3 (page 2 of 2)





2019 USEF FOURTH LEVEL TEST 1 Call Sheet

		Test	Coefficient
1.	Α	Enter collected canter	
	Χ	Halt, salute	
		Proceed collected trot	
2.	С	Track left	2
	H - X - F	Change rein, medium trot	
	Over X	6 – 7 steps collected trot	
	F	Collected trot	
3.	K – X	Half pass right	
4.	Х	Circle right 10m	
5.	X – G	Shoulder-in right	2
	С	Track right	
6.	M –X –K	Change rein, extended trot	
	K	Collected trot	
7.		(Transitions M and K)	
	K - A - F	Collected trot	<u> </u>
8.	F – X	Half pass left	
9.	Χ	Circle left 10m	
10.	X – G	Shoulder-in left	2
	С	Track right	
11.	M	Collected walk	2
	R – S	Half circle right 20m in extended walk	
	S	Collected walk	
12.	Н	Turn right	
	Between G & M	Half pirouette right	
		Proceed collected walk	
13.	Between G & H	Half pirouette left	
		Proceed collected walk	
	M	Turn left	
14.		(Collected walk) [MR/SHG(M)G(H)GMC]	2
15.	С	Collected canter, left lead	
16.	H – K	Medium canter	
	K	Collected canter	
17.	Α	Down centerline	
	D – E	Half pass left	
18.	E – H	Counter canter	
	Н	Flying change of lead	
19.	M – F	Extended canter	
	F	Collected canter	
20.		(Transitions M and F)	
	F – A	Collected canter	
21.	Α	Down centerline	
	D – B	Half pass right	
22.	B - M	Counter canter	
	M	Flying change of lead	
23.	С	Circle left 20m, 5 – 6 strides of very collected canter between quarterlines	2
24.	H - X - F	Change rein, three single flying changes of lead, near first quarterline, near X,	2
		and near last quarterline	
25.	Α	Down centerline	
	Χ	Halt, salute	

READER PLEASE NOTE: Anything in parentheses should not be read.

2019 USEF FOURTH LEVEL TEST 2 Call Sheet

		Test	Coefficient
1.	Α	Enter collected canter	
	Χ	Halt, salute	
		Proceed collected trot	
2.	С	Track right	
	M – B	Shoulder-in right	
3.	B – K	Change rein, medium trot	
	K	Collected trot	
4.	A	Down centerline	2
	D – E	Half pass left	
5.	E – G	Half pass right	2
0.	C	Track left	_
6.	H – E	Shoulder-in left	
7.	E – F	Change rein, medium trot	
, ,	F	Collected trot	
8.	A	Collected walk	2
0.	K – R	Change rein, extended walk	2
9.	R	Collected walk	2
Э.	M	Turn left	2
	Between G & H	Half pirouette left	
	between G & H	Proceed collected walk	
10.	Between G & M	Half pirouette right	2
10.	between G & M	Proceed collected walk	2
	Н	Turn right	
11.	11	(Collected walk) [AK/RMG(H)G(M)GHC]	
12.	C	Collected canter right lead	
13.	M – F	Medium canter Medium canter	
15.		Collected canter	
1.1	F A	Down centerline	
14.			
4.5	D – B	Half pass right	
15.	В	Flying change of lead	
16.	B – G	Half pass left	
47	C	Track left	
17.	H – X	On diagonal develop very collected canter	2
	Approaching X	Working pirouette left toward the letter M	
	Toward M	Proceed collected canter	
18.	H – K	Extended canter	
	K	Collected canter	
19.	F – X – H	Change rein, three flying changes of lead every fourth stride	2
20.	M – X	On diagonal develop very collected canter	2
	Approaching X	Working pirouette right toward the letter H	
	Toward H	Proceed collected canter	
21.	M	Collected trot	
22.	R – K	Change rein, extended trot	
	K	Collected trot	
23.	Α	Down centerline	
	Χ	Halt, salute	

READER PLEASE NOTE: Anything in parentheses should not be read.

2019 USEF FOURTH LEVEL TEST 3 Call Sheet

		Test	Coefficient
1.	A	Enter collected canter	
	X	Halt, salute	
		Proceed collected trot	
2.	С	Track left	
	H - X - F	Change rein, extended trot	
	F	Collected trot	
3.		(Transitions H and F)	
	F – A	Collected trot	
4.	A	Down centerline	2
	D – X	Shoulder-in right	
5.	X – M	Half pass right	
6.	С	Halt, rein back 4 steps	
		Proceed collected trot	
7.	H – X	Half pass left	
8.	X – D	Shoulder-in left	2
	A	Turn left	
9.	F	Collected walk	2
	P – H	Change rein, extended walk	
	Н	Collected walk	
10.		(Collected walk) (F-P/H-C)	2
11.	С	Collected canter, right lead	
12.	R – I	Half circle right 10m	
	I – S	Half circle left 10m	
	E	Flying change of lead	
13.	V – L	Half circle left 10m	
	L – P	Half circle right 10m	
	F	Flying change of lead	
14.	K – X	Half pass, right	
	Χ	Flying change of lead	
15.	X – H	Half pass left	
	Н	Flying change of lead	
16.	M – X – K	Change rein, extended canter	
	K	Collected canter and flying change of lead	
	K – F	Collected canter	
17.	F – X	On diagonal, developing very collected canter.	2
	Before X	Working half-pirouette left approximately 3m in diameter.	
		Proceed collected canter.	
	Before F	Flying change of lead	
18.	K – X	On diagonal, developing very collected canter	2
	Before X	Working half-pirouette right approximately 3m in diameter.	
		Proceed collected canter.	
	Before K	Flying change of lead	
19.	F – X – H	Three changes of lead every third stride	2
20.	С	Collected trot	
21.	M - F	Medium trot	
	F	Collected trot	
22.	Α	Down centerline	
	Χ	Halt, salute	

READER PLEASE NOTE: Anything in parentheses should not be read.